tapflo

CT CENTRIFUGAL PUMPS

2018|1



>> All about your flow

www.tapflo.com

About Tapflo ≫

All about your flow

Tapflo is a leading pump manufacturer with the ambition to provide a wide range of premium products for various industrial applications. We focus on delivering the best fluid processing solutions and support on all stages of the process, worldwide.

About Tapflo

Tapflo is an independent, Swedish, family owned manufacturer and global supplier of air centrifugal pumps and other industrial process diaphragm pumps, equipment. operated The company was founded in Kungälv, Sweden in 1980 and has since then been working with design and manufacture of thermoplastic, metal and sanitary series diaphragm pumps, as well as the complete range of centrifugal pumps and industrial equipment. After years of dynamic development, the company evolved into Tapflo Group with worldwide operations. Tapflo Group is represented by owned companies and independent distributors all over the world on 6 continents.

Quality certified

At Tapflo, we believe that quality is one of the highest values, both for our customers as well as our employees. As a result, we comply with various globally recognised certification and quality control institutions. Many of our products comply with EC ATEX directives for equipment intended for used in explosive and hazardous environments.

The aseptic series is EHEDG certified (European Hygienic Engineering & Design Group) and the pharmaceutical series has USP VI and EC 1935/2004 approval.

All of our products are clearly CE marked and followed by our comprehensive instruction manuals. Tapflo manufacturing process is certified according to ISO 9001:2015.







Our values

Long term engagement is our core

Our aim is to continuously provide premium products according to the evolving needs of our customers. That is why we see each customer relationship as a long term commitment.

Local means on your terms

Tapflo is your global partner providing local support. No matter where your plant is located, you can expect us to support you locally.

Flexibility the foundation of good service

We are prepared to deal with reality, knowing that in practice this means answering questions, offering solutions and supplying spare parts with a minimal loss of time.

Customising to bring the product to the needs

Our intention is always to help our clients find the most cost effective solutions to increase their company's efficiency.

aofla

Est. in Sweden

980

If this means changing the design of the pump, we see it as a challenge - not a problem.

To produce is to develop

Being actively involved in the manufacturing of a product, it is almost impossible not to discover ways to improve it.

This allows us to frequently offer solutions that are even more sustainable and efficient.

CT Centrifugal Pumps

The CT pumps are open or semi open single stage centrifugal pumps. They are manufactured in high finish and mechanically strong material - AISI 316L stainless steel. The pump range meets the demands from a variety of today's industries. After all, CT is still available at a very appealing price level.



Wide range of applications



Food & beverage (CTH)

Transfer of various ingredients and products like edible oil, flavor, alcohol, dairy products and juice. With heating jacket version there are further possibilities like pumping margarine, paraffin and chocolate. There are also many auxiliary applications like transfer of CIP liquids, detergents and water.



Chemical & pharma (CTI & CTH)

Transport of chemicals from storage tanks, containers and baths, for example in pickling, galvanization and degreasing. Handling of waste products.

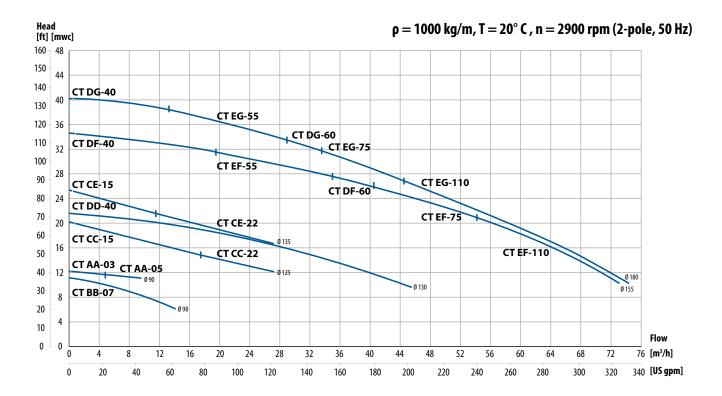


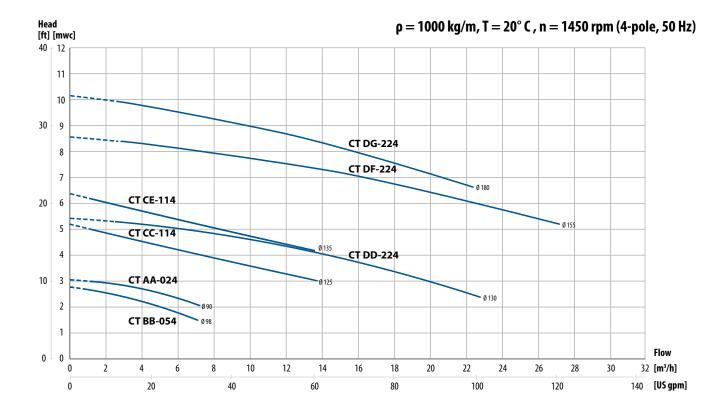
Mechanic industries (CTI)

Pumping samples, dosing acids and alkalis for pH-control. Transfer of flocculent, suspensions, chemical reagents and sludges. The pumps are resistant to hydrochloric acid and ferric chlorite, plus many others.

Performance curves

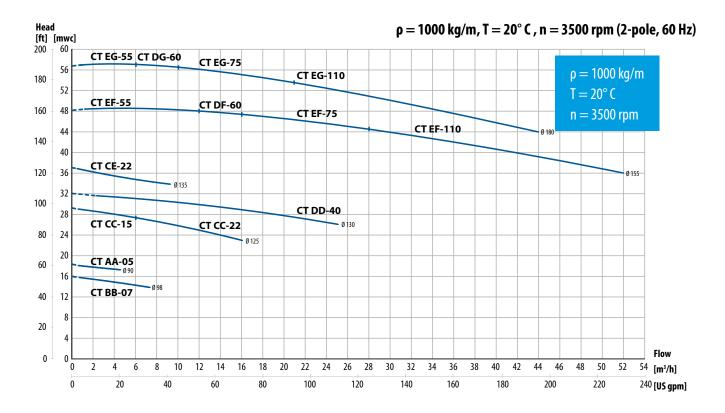
The performance curves are based on water at 20°C. Other circumstances will affect the performance. These curves are only for first selection, contact us for detailed curves with required power etc.

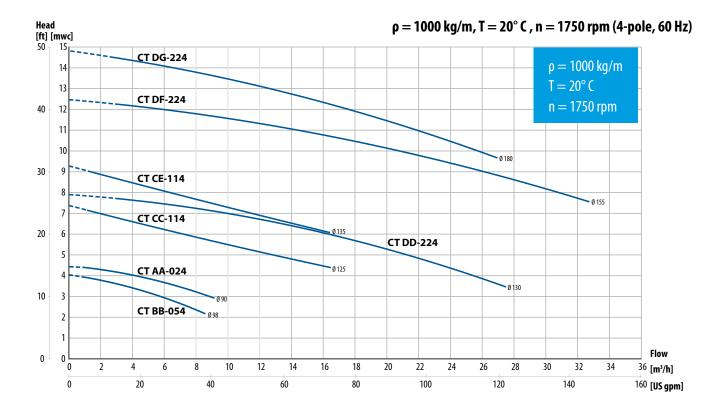




Performance curves

The performance curves are based on water at 20°C. Other circumstances will affect the performance. These curves are only for first selection, contact us for detailed curves with required power etc.





CTI - industrial series



The industrial series CTI is designed with glass blasted pump casing. A variety of connection types, mechanical seal options and other executions are available to satisfy most type of industrial duties.

CTI series : For industrial applications Glass-blasted pump casing

Options and special executions

Flushed seal

Ideal when abrasive or sticky particles are present. System where a small amount of the pumped product is recirculated from the discharge side to the seal chamber through a strainer, will save the mechanical seal and seal chamber from being worn.

A very simple and ingenious design, with only 17 different components grants for easy and quick maintenance, in many cases completely maintenance free. The effect is very short down time and extremely low maintenance costs.

Lubricated seal

A great option where there is a potential risk of dry running, or where the product tends to solidify or crystallize. An oil cup is connected to the mechanical seal chamber.

Long coupled execution

The perfect solution when pumping hot products like oil at temperatures up to 180°C. Complete pump unit mounted on baseplate, with coupling and guard.

Flanged connections

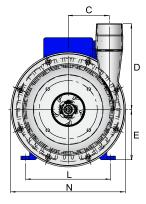
Instead of the standard BSP threaded connections, you can order all CTI pumps with flanged connections according to DIN (2633) or ANSI 150.

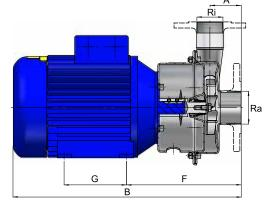
Draining device

Plug at the bottom of the pump casing allows draining.

6

CTI - technical data





Connection dimensions

Model	BSPT male thread (standard)*		DIN 2 PN161	2633/ flange	ANSI 150 flange		
	Ra	Ri	Ra	Ri	Ra	Ri	
CTI A	1″	3/4″	25	20	1″	3/4″	
CTI B	1 1/2"	1″	40	25	1 1/2"	1″	
CTI C	1 1/2"	1 1/2"	40	40	1 1/2"	1 1/2"	
CTI D	2 1/2"	2″	65	50	2 1/2"	2″	
CTI E	2 1/2"	2″	65	50	2 1/2"	2″	

* = NPT thread available as option

General dimensions

Model	Motor power (kW)	IEC motor size	A	B**	С	D	E	F	G	L	N
CTI AA-03	0.37	71	60	358	36	100	71	193	90	112	145
CTI AA-05	0.55	71	60	358	36	100	71	193	90	112	145
CTI BB-07	0.75	80	63	395	50	110	80	205	100	125	170
CTI CC-15	1.5	90	64	451	68	160	90	226	125	140	205
CTI CC-22	2.2	90	64	451	68	160	90	226	125	140	205
CTI CE-22	2.2	90	64	451	68	160	90	226	125	140	205
CTI DD-40	4.0	112	70	510	92	192	112	257	140	190	256
CTI DF-40	4.0	112	70	510	92	192	112	257	140	190	256
CTI DF-60***	6.0	112	70	521	92	192	112	262	140	190	256
CTI DG-60***	6.0	112	70	521	92	192	112	262	140	190	256
CTI EF-55	5.5	132	70	587	92	192	132	304	140	216	256
CTI EG-55	5.5	132	70	587	92	192	132	304	140	216	256
CTI EF-75	7.5	132	70	587	92	192	132	304	140	216	256
CTI EG-75	7.5	132	70	587	92	192	132	304	140	216	256
CTI AA-024	0.25	71	60	358	36	100	71	193	90	112	145
CTI BB-054	0.55	80	63	395	50	110	80	205	100	125	170
CTI CC-114	1.1	90	64	451	68	160	90	226	125	140	205
CTI CE-114	1.1	90	64	451	68	160	90	226	125	140	205
CTI DD-224	2.2	100	70	478	92	192	100	250	140	160	256
CTI DF-224	2.2	100	70	478	92	192	100	250	140	160	256
CTI DG-224	2.2	100	70	478	92	192	100	250	140	160	256

** = This dimension may vary depending on motor brand *** = Special motor with increased power. Not available in EX-proof (ATEX) version

Materials, data and limits

Casing	Stainless steel AISI 316L glass blasted
Impeller	Stainless steel AISI 316L electro polished, open (standard) or optional semi open type
Mechanical seal	Single ceramic/graphite (standard), SiC/SiC or SiC/graphite, optional with oil lube or flushed
O-rings	EPDM (standard), FKM, FEP/silicone or NBR
Motor	IP55, IEC frame B3/B14 (B3 on long coupled version). Available with ATEX cat 2 or 3, Ex e or Ex d motor , 230/400 V, 50/60 Hz, 3-phase
Max pressure	10 bar (PN10)
Temperature	max 90°C, max 180°C for long coupled version
Viscosity	max ~200 cSt
Particles	max diameter 6 mm (with standard open impeller), bigger if soft particles

CTH - hygienic series



The hygienic series CTH is supplied with electro polished pump casing and internals. This series is specially dedicated for hygienic duties in food, beverage and pharmaceutical industries, where clean and drain-ability are important keys.

Standard single mechanical seal provides a wide range of seal face materials ceramic, graphite, SiC and o-rings in FDA approved EPDM or FEP.

Hygienic connections DIN 11851 (thread) are standard on the CTH series. It is also available with clamp connections (DIN or ISO), SMS or RJT threads.

The open impeller is insensitive for solids (max 6 mm). Semi open impeller for heavy duty applications is available as option.

Options and special executions







Heating jacket

Great protection for the mechanical seal in cases where there is a risk for solidification of the product. The heating jacket is also used when the pumped product has to maintain a specific temperature, high or low. A heating or cooling medium is continuously circulated in the jacket. Chocolate glaze, paraffin, starch, glucose syrup, margarine and eatable oil are some application examples.

• @ • • · · · C

Hygienic shroud

The hygienic motor shroud in polished AISI 316L protects the motor from spraying water.

Casing drainage

Plug at the bottom of the pump casing allows draining. Optional connections like Tri-clamp, DIN 11851 or SMS 1145 available.

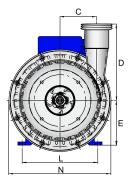
Long coupled excecution

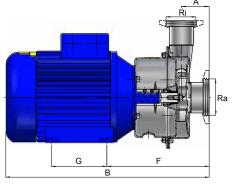
The perfect solution when pumping hot products like eatable oil. Complete pump unit mounted on baseplate, with coupling and guard. See image on page 6.

Lubricated seal

A great option where there is a potential risk of dry running, or where the product tends to solidify or crystallize. An oil cup is connected to the mechanical seal chamber.

CTH - technical data





Connection dimensions

Connection	Dim	Model CTH							
type	Dim	A	В	С	D	E			
DIN 11851	Ra	25	40	40	65	65			
thread (standard)	Ri	25	32	40	50	50			
DIN 32676	Ra	25	40	40	65	65			
clamp	Ri	20	25	40	50	50			
SMS 3017 clamp	Ra	38	38	38	70	70			
	Ri	25	25	38	51	51			
SMS 1145 thread	Ra	38	51	51	63	63			
	Ri	25	38	38	51	51			
RJT thread	Ra	1 1/2"	1 1/2"	2″	3″	3″			
	Ri	1″	1 1/2"	2″	2″	2″			

General dimensions

Model	Motor power (kW)	IEC motor size	А	B**	с	D	Е	F	G	L	N
CTH AA-03	0.37	71	60	358	36	100	71	193	90	112	145
CTH AA-05	0.55	71	60	358	36	100	71	193	90	112	145
CTH BB-07	0.75	80	63	395	50	110	80	205	100	125	170
CTH CC-15	1.5	90	64	451	68	160	90	226	125	140	205
CTH CC-22	2.2	90	64	451	68	160	90	226	125	140	205
CTH CE-22	2.2	90	64	451	68	160	90	226	125	140	205
CTH DD-40	4.0	112	70	510	92	192	112	257	140	190	256
CTH DF-40	4.0	112	70	510	92	192	112	257	140	190	256
CTH DF-60***	6.0	112	70	521	92	192	112	262	140	190	256
CTH DG-60***	6.0	112	70	521	92	192	112	262	140	190	256
CTH EF-55	5.5	132	70	587	92	192	132	304	140	216	256
CTH EG-55	5.5	132	70	587	92	192	132	304	140	216	256
CTH EF-75	7.5	132	70	587	92	192	132	304	140	216	256
CTH EG-75	7.5	132	70	587	92	192	132	304	140	216	256
CTH AA-024	0.25	71	60	358	36	100	71	197	90	112	145
CTH BB-054	0.55	80	63	395	50	110	80	205	100	125	170
CTH CC-114	1.1	90	64	451	68	160	90	226	125	140	205
CTH CE-114	1.1	90	64	451	68	160	90	226	125	140	205
CTH DD-224	2.2	100	70	478	92	192	100	250	140	160	256
CTH DF-224	2.2	100	70	478	92	192	100	250	140	160	256
CTH DG-224	2.2	100	70	478	92	192	100	250	140	160	256

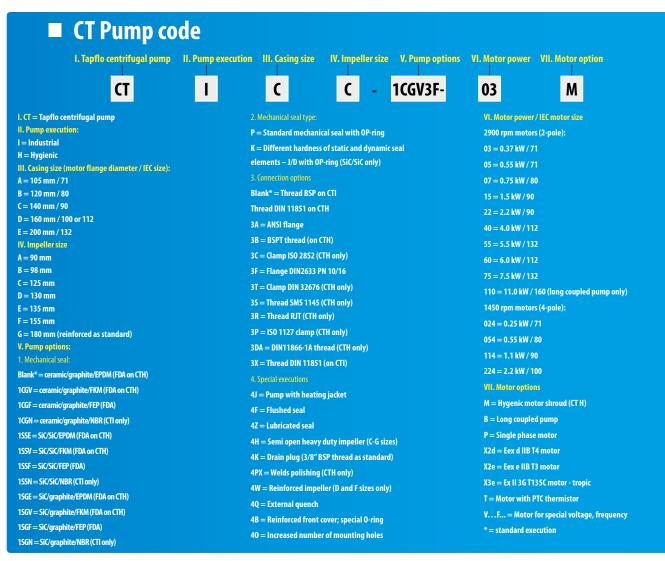
** = This dimension may vary depending on motor brand *** = Special motor with increased power. Not available in EX-proof (ATEX) version

Materials, data and limits

Casing	Stainless steel AISI 316L electro polished Ra <0.8
Impeller	Stainless steel AISI 316L electro polished Ra <0.8, open (standard) or optional semi open type
Mechanical seal	Single ceramic/graphite (standard), SiC/SiC or SiC/graphite, optional flushed
O-rings	EPDM FDA approved (standard), or FEP/silicone FDA approved , FKM FDA approved, NBR FDA approved
Motor	IP55, IEC frame B3/B14 (B3 on long coupled version). Available with ATEX cat 2 or 3, Ex e or Ex d motor , 230/400 V, 50/60 Hz, 3-phase
Max pressure	10 bar (PN10)
Temperature	max 90°C, max 180°C for long coupled version
Viscosity	max ~200 cSt
Particles	max diameter 6 mm (with standard open impeller), bigger if soft particles

Ordering a CT pump

CTI and CTH series are available in standard versions from stock as well as special versions to suit any requirements. When ordering, please follow below example.



Special executions and options

Big choice of sealing solutions

The CTI & CTH pump range features top brand mechanical seals in a variety of materials to suit most type of liquids. They are available in combinations of ceramic, graphite and SiC.

Semi-open impeller

Tapflo CT pumps can be fitted with a semi-open impeller in comparison to its standard open impeller. This option ensures more stable operation, lower noise, lower vibrations and more robust construction. It is recommended to use the semi-open impeller when hard solids can be present in the pumped liquid.



For special duties, flushed, lubricated and quenched seals are available.



Semi-open impeller

Other Tapflo products

Tapflo is today one of the leading European manufacturers of air operated diaphragm pumps. With comprehensive ranges in metals and plastics, the diaphragm pumps are the core of Tapflo. The portfolio is now also widened with magdrive centrifugal pumps, vertical centrifugal pumps and filter units.

CTS self-priming centrifugal pumps

The CTS series maintains all the benefits and strengths of the standard CT pump. The self-priming feature allows to use the pump in applications where standard CT pumps do not prove useful. The CTS pump is capable of creating up to 4,5 m of suction lift. By replacing only one element - the casing with a self-priming chamber – we can achieve various advantages for our pump. The pump can now suck the liquid form a lower level than it is positioned or handle liquids with high content of air.

CTM magdrive centrifugal pumps

CTM is a compact and seal less pump, where the power from the motor is transmitted to the impeller by means of a magnetic coupling. The wetted components are non-metallic injection moulded thermoplastics PP-GF or PVDF. The pumps handle many types of low viscous clean liquids such as chemical aggressive and toxic ones.





CTV Vertical centrifugal pumps

CTV is a seal less and dry running safe pump specialized for transfer and circulation of various liquids from containers, sumps and tanks. It is manufactured from PP (polypropylene), PVDF or stainless steel AISI 316L.



Filter units

Cartridge filters with 1, 3 or 7 cartridges are stand alone units equipped with a CTM mag drive pump or combined with CTV vertical pump. The cartridges are available in porosities of 1, 10, 20 and 50 μ m providing up to 95% filtering efficiency. The FTA series is available in PP.



TAPFLO AB

Sweden

Filaregatan 4 | S-442 34 Kungälv

Tel: +46 303 63390 Fax: +46 303 19916

E-mail addresses: Commercial questions: sales@tapflo.com Orders: order@tapflo.com Tech support: support@tapflo.com

Tapflo products and services are available in 75 countries on 6 continents.

Tapflo is represented worldwide by own Tapflo Group Companies and carefully selected distributors assuring highest Tapflo service quality for our customers' convenience.

AUSTRALIA | AUSTRIA | AZERBAIJAN | BAHRAIN | BELARUS | BELGIUM | BOSNIA | BRAZIL | BULGARIA | CANADA | CHILE | CHINA | COLOMBIA | CROATIA | CZECH REPUBLIC | DENMARK | ECUADOR | EGYPT | ESTONIA | FINLAND | FRANCE | GREECE | GEORGIA | GERMANY | HONG-KONG | HUNGARY | ICELAND | INDIA | INDONESIA | IRAN | IRELAND | ISRAEL | ITALY | JAPAN | JORDAN | KAZAKHSTAN | KUWAIT | LATVIA | LIBYA | LITHUANIA | MACEDONIA MALAYSIA | MEXICO | MONTENEGRO | MOROCCO | THE NETHERLANDS | NEW ZEALAND | NORWAY | POLAND | PORTUGAL | PHILIPPINES | QATAR | ROMANIA | RUSSIA | SAUDI ARABIA | SERBIA | SINGAPORE | SLOVAKIA | SLOVENIA | SOUTH AFRICA | SOUTH KOREA | SPAIN | SUDAN | SWEDEN | SWITZERLAND | SYRIA | TAIWAN | THAILAND | TURKEY | UKRAINE | UNITED ARAB EMIRATES | UNITED KINGDOM | USA | UZBEKISTAN | VIETNAM

Tapflo Group Companies

Austria Tapflo Austria Tel: +43 732 27292910 sales@tapflo.at

Azerbaijan Tapflo Makina Ltd Tel: +90 216 467 33 11 sales@tapflo.com.tr

Baltic States Tapflo Latvia Tel: +371 67472205 sales@tapflo.lv

Belarus Tapflo Belarus Tel: +375 17 3934609 sales@tapflo.by

Bulgaria Tapflo EOOD Tel: +359 (0)2 974 18 54 office@tapflo.bg

Canada Tapflo Canada Tel: +1 514 813 5754 canada@tapflo.com **Croatia** Tapflo GmbH Tel: +385 91 4884 666 sales@tapflo.hr

Czech Republic Tapflo s.r.o. Tel: +420 513 033 924 tapflo@tapflo.cz

China Tapflo (Wuxi) Tel: +86 510 8241 7072 sales@tapflo.cn

Denmark Tapflo Danmark Tel: +45 36 454600 info@tapflo.dk

France Tapflo France Tel: +33 1 34 78 82 40 info@tapflo.fr

Georgia TOB Tapflo Tel: +380 44 222 68 44 sales@tapflo.com.ua India Tapflo Fluid Handling India Pvt Ltd Tel: +91 20 65000215 ac@tapflo.in

Ireland Tapflo Ireland Ltd Tel: +353 1 2011911 info@tapflo.ie

Italy Tapflo Italia Tel: +39 0362307698 info@tapfloitalia.com

Japan Tapflo Japan K.K. Tel: +81-3-6240-3510 tapflojp@tapflo.co.jp

Kazakhstan Tapflo Kazakstan Tel: +7 727 3278347 sales@tapflo.kz

Poland Tapflo Sp. z o.o. Tel: +48 58 530 42 12 info@tapflo.pl **Romania** S.C. Tapflo Rom. S.r.l. Tel: +40 21 3451255 sales@tapflo.ro

Russia Tapflo Company Tel: +7 495 232 18 28 sales@tapflo.com.ru

Serbia Tapflo d.o.o. Tel: +381 21 44 58 08 sales@tapflo.rs

Slovakia Tapflo s.r.o. +421 911 137 883 tapflo@tapflo.sk

Slovenia Tapflo GmbH Tel: +386 68 613 474 sales@tapflo.hr

Spain Tapflo Iberica Tel: +34 91 8093182 avives@tapfloiberica.es South Africa Tapflo (Pty) Ltd Tel: +27 31 701 5255 sales@tapflo.co.za

in f y Ø

Turkey Tapflo Makina Ltd Tel: +90 216 467 33 11 sales@tapflo.com.tr

Ukraine TOB Tapflo Tel: +380 44 222 68 44 sales@tapflo.com.ua

Uzbekistan Tapflo Uzbekistan Tel: +998 712370940 sales@tapflo.uz

United Kingdom Tapflo (UK) Ltd Tel: +44 2380 252325 sales@tapflopumps.co.uk

www.tapflo.com

Tapflo® is a registered trademark of Tapflo AB. All rights reserved

formation in this document is subject to change without notice. Reproduction in any manner without written permission of Tapflo Group is forbidden. Tapflo Group reserves the right to make changes in product design, or detail, and to discontinue any product or material without notice.

rt. No. 10-2208